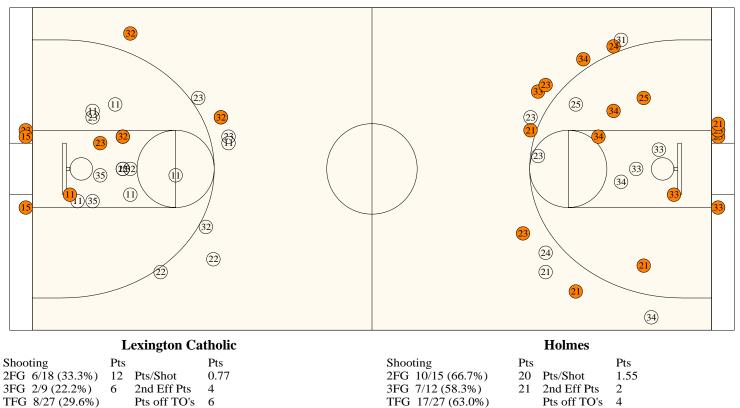
2009 National City/KHSAA Boys' Sweet 16 - Game Box Score Lexington Catholic Knights vs. Holmes Bulldogs Date: 03/20/2009 Time: 6:30 pm Site: Rupp Arena-Lexington, KY Attendance: N

						Visito	ors: Holmes	Bulldogs							
##	Name	Р	FG	3 Pt	FT	PTS	ORB	DRB	TR	PF	AST	то	BS	ST	MIN
3	Jaydayle Herndon	1	0/0	0/0	0/0	0	0	0	0	0	0	0	0	0	DNP
10	Christian McClen	don	0/0	0/0	0/0	0	0	0	0	0	0	0	0	0	DNP
15	Jaleel Gray		0/0	0/0	0/0	0	0	0	0	0	0	0	0	0	DNP
20	Pierre Mayfield		0/0	0/0	0/0	0	0	0	0	0	0	0	0	0	0:53
21	* JaMel Riley		6/10	3/5	0/0	15	1	1	2	3	6	1	0	1	27:40
22	Willie Slusher		0/0	0/0	0/0	0	0	0	0	1	0	1	0	0	1:27
23	* Jeremiah Johnso	on	6/10	2/3	0/0	14	0	12	12	0	3	6	2	0	30:09
24	* Elijah Pittman		5/9	1/2	1/1	12	4	5	9	3	1	2	2	0	18:10
25	Brandon Housley		4/6	0/0	0/0	8	1	2	3	3	3	1	0	0	20:08
30	Naire Jones		0/0	0/0	0/0	0	0	0	0	0	0	0	0	0	1:21
31	* Dominique Johr	nson	0/2	0/1	0/0	0	1	0	1	1	0	2	0	1	12:53
33	* Ricardo Johnson		5/11	1/2	4/4	15	2	8	10	2	3	8	1	3	29:36
34	Kevon Rice		3/5	1/2	1/4	8	1	1	2	1	1	1	0	0	13:44
44	James Rice		0/0	0/0	0/0	0	0	0	0	1	0	0	0	0	1:27
11	Eli Reese		0/0	0/0	0/0	0	0	1	1	0	0	1	0	0	1:27
5	Chris Hayes		0/0	0/0	0/0	0	0	0	0	1	0	0	0	0	1:05
	Team						0	2	2			1			
	Totals		29/53	8/15	6/9	72	10	32	42	16	17	24	5	5	160
		Total FG	1st Half		17/27	63.0%	2nd Half	12/2	6 16	.2%	Game	29/53	54.7%		
		PT FG	1st Half		7/12	58.3%	2nd Half	1/2		.2%	Game	8/15	53.3%		
		ree Throws	1st Half		4/4	100%	2nd Half	2/5		.0%	Game	6/9	66.7%		
							xington Cat		abte						
##	Name	Р	FG	3 Pt	FT	PTS	ORB	DRB	TR	PF	AST	то	BS	ST	MIN
1	Ross Muncy	1	0/0	0/0	0/0	0	0	0	0	0	0	0	0	0	0:57
2	Bryan Woomer		0/0	0/0	0/0	0	0	0	0	0	0	0	0	0	DNP
4	Lee Ramsey		1/1	0/0	1/1	3	1	0	1	0	0	0	0	0	0:57
11	* Vee Sanford		2/16	0/3	2/2	6	3	3	6	2	4	3	0	3	30:54
15	* Taylor Martin		2/6	0/1	0/0	4	0	3	3	0	4	4	1	1	24:54
21	Hunter Porter		0/0	0/0	0/0	0	0	0	0	0	0	0	0	0	DNP
21	* Scott Schuette		0/0	0/5	0/0	0	1	0	1	0	0	1	0	5	16:59
23	Jaylen Beckham		3/13	0/4	6/12		3	2	5	0	0	3	1	2	25:02
32	* Taylor Botkin		4/8	2/3	4/4	14	4	2	6	4	0	2	0	1	27:58
34	William Talbott		4/8 0/0	0/0	0/0	0	4 0	0	0	0	0	0	0	0	3:07
35	* Tanner Peurach		7/12	0/0	1/2	15	2	1	3	3	0	0	2	0	25:27
44	Craig Floyd		0/0	0/0	0/0	0	0	0	0	0	0	0	0	0	0:42
44	Hall Conrad		0/0	0/0	0/0	0	0	0	0	0	0	0	0	0	2:23
43 24	Kaleb Leach		1/1	0/0	0/0	2	0	0	0	0	0	0	0	0	0:40
31	Patrick Keller		0/0	0/0	0/0	0	0	0	0	0	0	0	0	0	DNP
51	Team		0/0	0/0	0/0	0	2	5	7	0	0	0	0	0	DINF
	Totals		20/64	2/16	14/2	1 56	16	16	32	9	5	13	4	12	160
														14	100
		Total FG	1st Half			29.6%	2nd Half	12/37			Game	20/64	31.3%		
		PT FG Free Throws	1st Half 1st Half			22.2% 83.3%	2nd Half 2nd Half	0/7 9/15	0.00 60.0		Game Game	2/16 14/21	12.5% 66.7%		
	F	Tee Throws				55.5%				J <i>7</i> 0	Game				
	-		HOLM					DLM LC				-	1 LCATH		
		Free Throw Pts	6	14		Points		24		ts/Posse		1.01	0.80		
		Pts off Turnovers	12	24 32		Chance P		6 2		ts off B lead Ba		16 3	17		
		Total Rebounds Off Rebound %	42 38.5	33		m Rebour Rebound					bound %	56.8	1 43.2		
		Pt Efficiency	+16.5	-12		. Stops				ts/Shot	bound 70	1.26	0.76		
		Technical Fouls	HOLM		Non	-						1120	0170		
	1	cennical Fours	LCATH		Non										
	C	Officials	Ron Price	, Mik			nith								
						Otr 1	Qtr 2 Qtr 3	S Otr 4	т 1 от ′	2 ОТ 3	OT 4 Tota	al			
			Heb	nec B	ulldogs	27	18 5		$\begin{array}{c c} 0 & 0 \\ \hline 0 & 0 \end{array}$	0	0141012 0 72	_			
1			Lexington		0		18 5		$\begin{array}{c c} 0 & 0 \\ \hline 0 & 0 \end{array}$	0	0 72				
			Lexington	i Cal	aone Kill	51113 7	14 13	10		0	0 30				

Largest Lead LCATH 46 HOLM 72 (26 pts) Lead Changes 1 Number of Ties 0 Comments: None

2009 National City/KHSAA Boys' Sweet 16 - Game Shot Chart Lexington Catholic Knights vs Holmes Bulldogs DATE: 03/20/2009 TIME: 6:30 pm SITE: Rupp Arena-Lexington, KY

FIRST HALF



SECOND HALF

FT 4/4 (100%)

4

Scoring Distribution: 2FG 44.4% 3FG 46.7% FT 8.9%

3Pt Eff

+13.9

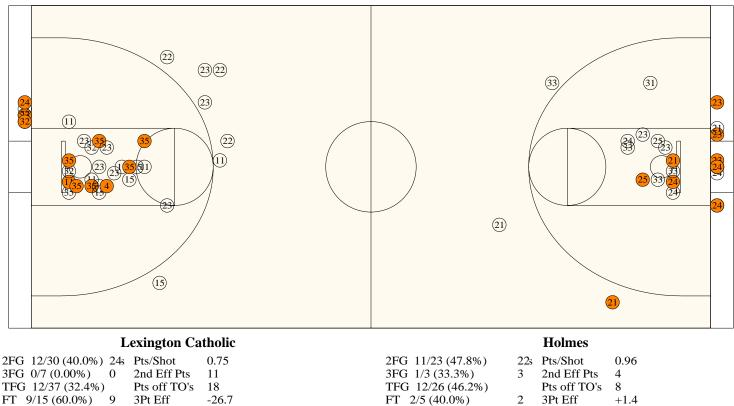
FT 5/6 (83.3%)

5

3Pt Eff

Scoring Distribution: 2FG 52.2% 3FG 26.1% FT 21.7%

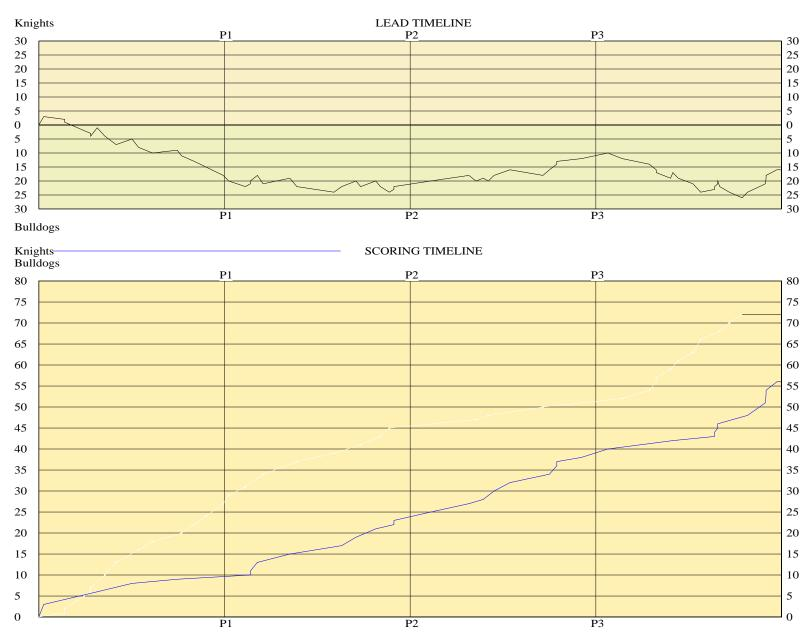
-0.0



 F1
 9/15 (60.0%)
 9
 3Pt Eff
 -26.7
 F1
 2/5 (40.0%)
 2
 3Pt Eff
 +1.4

 Scoring Distribution:
 2FG
 72.7%
 3FG
 0.0%
 FT
 27.3%
 Scoring Distribution:
 2FG
 81.5%
 3FG
 11.1%
 FT
 7.4%

2009 National City/KHSAA Boys' Sweet 16 - Scoring Timeline Report Lexington Catholic Knights vs. Holmes Bulldogs DATE: 03/20/2009 TIME: 6:30 pm SITE: Rupp Arena-Lexington, KY



Largest Lead LCATH 46 HOLM 72 (26 pts) Lead Changes 1 Number of Ties 0

2009 National City/KHSAA Boys' Sweet 16 - Play by Play Report - Scoring Only (pg 1) Lexington Catholic Knights vs. Holmes Bulldogs Date: 03/20/2009 Time: 6:30 pm Site: Rupp Arena-Lexington, KY Attendance: N

Name	Action	Action	Score	C	lock	Diff	Name	Action	Action
T Botkin	3Pt Made	V Sanford Assist	3-0	1	7:47	+3 (L1)			
T Peurach	Personal Foul		3-1	1	6:53	+2	R Johnson	FT Made	
			3-2	1	6:53	+1	R Johnson	FT Made	
			3-5	1	6:03	-2 (L2)	J Riley	3Pt Made	J Johnson Assist
V Sanford	Personal Foul		3-6	1	5:46	-3	R Johnson	FT Made	
			3-7	1	5:46	-4	R Johnson	FT Made	
T Botkin	3Pt Made	V Sanford Assist	6-7	1	5:29	-1			
			6-10	1	5:09	-4	J Johnson	3Pt Made	R Johnson Assist
			6-13	1	4:40	-7	E Pittman	3Pt Made	J Johnson Assist
T Martin	Layup Made		8-13	1	3:59	-5			
	• •		8-16	1	3:42	-8	J Riley	3Pt Made	
			8-18	1	3:06	-10	B Housley	FG Made	
J Beckham	FT Made		9-18	1	2:02	-9	-		
			9-20	1	1:51	-11	K Rice	FG Made	
			9-22	1	1:18	-13	R Johnson	Putback Made	
			9-24	1	0:48	-15	J Riley	FG Made	
			9-27	1	0:03	-18	R Johnson	3Pt Made	

0	t Lead: Knights 9 Bulldogs 27 (18 pts) Period: Knights 9 Bulldogs 27 (18 pts) 2 for 4 oppo pts 1 for 2 pts 3/14 for 21.4 % 1/2 for 50.0 %		2nd Fie	rnovers Chances d Goals e Throws	Lead Changes: 2 Ties: 0 Lead Changes: 1 Ties: 0 (this period) 2 for 0 oppo pts 2 for 2 pts 9/14 for 64.3 % 4/4 for 100 %					
		9-29 9-31	2 2	7:49 -20 7:06 -22	R Johnson K Rice	Layup Made FG Made	B Housley Assist			
V Sanford	FT Made	10-31	2	6:53 -21	K Rice	Personal Foul				
V Sanford	FT Made	11-31	2	6:53 -20						
V Sanford	Putback Made	13-31	2	6:35 -18						
		13-34	2	6:20 -21	K Rice	3Pt Made	B Housley Assist			
J Beckham	FG Made	15-34	2	5:11 -19						
		15-37	2	4:53 -22	J Johnson	3Pt Made	J Riley Assist			
		15-39	2	3:17 -24	B Housley	Layup Made	R Johnson Assist			
J Beckham	Layup Made V Sanford Assis	st 17-39	2	2:57 -22						
T Martin	Layup Made	19-39	2	2:20 -20						
		19-41	2	2:08 -22	B Housley	Layup Made	J Riley Assist			
T Botkin	FG Made	21-41	2	1:29 -20						
		21-43	2	1:17 -22	J Johnson	Layup Made				
		21-45	2	0:54 -24	J Riley	Layup Made				
J Beckham	FT Made	22-45	2	0:42 -23	J Riley	Personal Foul				
J Beckham	FT Made	23-45	2	0:42 -22						

End of Period Summary Knights 23 Bulldogs 45

Largest Lead: Knights 15 Bulldogs 39 (24 pts) Lead in Period: Knights 15 Bulldogs 39 (24 pts)

	The summary mights is builde	8
gest Lead: Knights 15 Bulldogs 39 (24 pts)		Lead Changes: 2 Ties: 0
in Period: Knights 15 Bulldogs 39 (24 pts)		Lead Changes: 0 Ties: 0 (this period)
2 for 0 oppo pts	Turnovers	4 for 6 oppo pts
1 for 2 pts	2nd Chances	0 for 0 pts
5/13 for 38.5 %	Field Goals	8/13 for 61.5 %
4/4 for 100 %	Free Throws	0/0 for 0.00 %

2009 National City/KHSAA Boys' Sweet 16 - Play by Play Report - Scoring Only (pg 2) Lexington Catholic Knights vs. Holmes Bulldogs Date: 03/20/2009 Time: 6:30 pm Site: Rupp Arena-Lexington, KY Attendance: N

Name	Action	Action	Score	Clo	ock	Diff	Name	Action	Action
T Peurach	Layup Made	T Martin Assist	25-45	3	7:07	-20			
T Peurach	FG Made		27-45	3	5:28	-18			
			27-47	3	5:10	-20	E Pittman	Putback Made	
J Beckham	FT Made		28-47	3	4:51	-19			
			28-48	3	4:38	-20	K Rice	FT Made	
V Sanford	Putback Made		30-48	3	4:23	-18			
T Peurach	FG Made		32-48	3	3:42	-16			
			32-50	3	2:17	-18	J Johnson	Layup Made	K Rice Assist
J Beckham	Layup Made		34-50	3	2:00	-16			
T Peurach	FG Made		36-50	3	1:41	-14			
T Peurach	FT Made		37-50	3	1:41	-13			
J Beckham	FT Made		38-50	3	0:37	-12	B Housley	Personal Foul	

End of Period Summary Knights 38 Bulldogs 50

		End of Perio	od Summa	ry ł	Knights	38 1	Bulldogs 50							
0	st Lead: Knights 15 Bu Period: Knights 23 B	ulldogs 45 (22 pts)					Lead Changes: 2 Ties: 0 Lead Changes: 0 Ties: 0 (this period)							
	5 for 0 oppo p 8 for 4 pts 6/21 for 28.6 % 3/5 for 60.0 %	/0	2]	nd C Field	iovers Chances Goals Fhrows		11 for 6 oppo pts 5 for 2 pts 2/11 for 18.2 % 1/4 for 25.0 %							
T Peurach	FG Made		40-50	4	7:29	-10								
			40-52	4	6:52	-12	E Pittman	Dunk Made	J Riley Assist					
			40-54	4	5:42	-14	J Riley	Putback Made						
			40-56	4	5:24	-16	E Pittman	Layup Made	J Riley Assist					
			40-57	4	5:24	-17	E Pittman	FT Made	-					
			40-59	4	4:47	-19	R Johnson	Dunk Made						
T Botkin	Layup Made	V Sanford Assist	42-59	4	4:41	-17								
			42-61	4	4:27	-19	J Johnson	Dunk Made	R Johnson Assist					
			42-63	4	3:49	-21	R Johnson	Dunk Made	J Riley Assist					
			42-66	4	3:29	-24	J Riley	3Pt Made	J Johnson Assist					
T Botkin	FT Made		43-66	4	2:53	-23								
T Botkin	FT Made		44-66	4	2:53	-22								
T Botkin	FT Made		45-66	4	2:45	-21	R Johnson	Personal Foul						
T Botkin	FT Made		46-66	4	2:45	-20								
			46-68	4	2:40		J Johnson	Layup Made	J Riley Assist					
			46-70	4	2:15		E Pittman	Dunk Made	B Housley Assist					
			46-72	4	1:42		B Housley	FG Made	E Pittman Assist					
T Peurach	FG Made		48-72	4	1:28									
T Peurach	Putback Made		50-72	4	0:57									
J Beckham	FT Made		51-72	4	0:42									
L Ramsey	FG Made		53-72	4	0:40	-19								
L Ramsey	FT Made		54-72	4	0:40	-18								
K Leach	Layup Made		56-72	4	0:12	-16								

E	nd of Period Summary Knights 56	Bulldogs 72
Largest Lead: Knights 46 Bulldogs 72 (20	6 pts)	Lead Changes: 2 Ties: 0
Lead in Period: Knights 46 Bulldogs 72 (2	26 pts)	Lead Changes: 0 Ties: 0 (this period)
4 for 8 oppo pts	Turnovers	7 for 12 oppo pts
6 for 7 pts	2nd Chances	3 for 2 pts
6/16 for 37.5 %	Field Goals	10/15 for 66.7 %

55	vs Lexington	Cath	olic h	Chights			F	inal Bo	x Scor	e					Lex	ington	<u>, KY</u>			
ماء	nog Dulldogg		Tot	al FG	3-p	oint	Free	throw	R	eboun	ds	F	ТР			то	DIV	GTI		
Holmes Bulldogs			FG	FGA	FG	FGA	FT	FTA	Off	Def	Tot	ſ			A	то	BLK	STL	MI	
le l	Herndon		0	0	0	0	0	0	0	0	0	0	0	1	0	0	0	0	DN	
an	McClendon		0	0	0	0	0	0	0	0	0	0	0]	0	0	0	0	DN	
Gra	ıy		0	0	0	0	0	0	0	0	0	0	0		0	0	0	0	DN	
Лa	yfield		0	0	0	0	0	0	0	0	0	0	0		0	0	0	0	0:5	
Ril	ley		6	10	3	5	0	0	1	1	2	3	15	1	6	1	0	1	27:4	
ah	Johnson		6	10	2	3	0	0	0	12	12	0	14		3	6	2	0	30:	
o J	ohnson		5	11	1	2	4	4	2	8	10	2	15		3	8	1	3	29:	
n l	Housley		4	6	0	0	0	0	1	2	3	3	8		3	1	0	0	20:0	
Pit	tman		5	9	1	2	1	1	4	5	9	3	12		1	2	2	0	18:	
Ri	ce		3	5	1	2	1	4	1	1	2	1	8	1	1	1	0	0	13:4	
qu	ie Johnson		0	2	0	1	0	0	1	0	1	1	0		0	2	0	1	12:	
Slu	ısher		0	0	0	0	0	0	0	0	0	1	0]	0	1	0	0	1:2	
Ric	ce		0	0	0	0	0	0	0	0	0	1	0		0	0	0	0	1:2	
se			0	0	0	0	0	0	0	1	1	0	0		0	1	0	0	1:2	
on	es		0	0	0	0	0	0	0	0	0	0	0		0	0	0	0	1:2	
lay	/es		0	0	0	0	0	0	0	0	0	1	0		0	0	0	0	1:0	
Inc	cluded in Tota	ls)							0	2	2					1				
			29	53	8	15	6	9	10	32	42	16	72		17	24	5	5	16	
			1st h	alf 17 alf 7 - alf 4 -	12 (58	.3%)	2nd h	nalf 12 nalf 1 - nalf 2 -	3 (33.	3%)	Gam	e 8 - 1	53 (54 5 (53.3 (66.79	3%)	Deadb reboun 3		1	I		
Lexington Catholic Knights	xington Catholic Knigh		ghts-		al FG	-	oint		throw		eboun		F	ТР		A	то	BLK	STL	мі
			FG	FGA	FG	FGA	FT	FTA	Off	Def	Tot			_						
	ncy		0	0	0	0	0	0	0	0	0	0	0	-	0	0	0	0	0:5	
	oomer		0	0	0	0	0	0	0	0	0	0	0	_	0	0	0	0	DN	
	sey		1	1	0	0	1	1	1	0	1	0	3		0	0	0	0	0:5	
	ord		2	16	0	3	2	2	3	3	6	2	6	-	4	3	0	3	30::	
	artin		2	6	0	1	0	0	0	3	3	0	4	_	1	4	1	1	24::	
	otkin		4	8	2	3	4	4	4	2	6	4	14		0	2	0	1	27:5	
	eurach		7	12	0	0	1	2	2	1	3	3	15	4	0	0	2	0	25:	
	ckham		3	13	0	4	6	12	3	2	5	0	12		0	3	1	2	25:0	
_	uette		0	7	0	5	0	0	1	0	1	0	0	-	0	1	0	5	16:	
	Falbott		0	0	0	0	0	0	0	0	0	0	0	_	0	0	0	0	3:0	
	ad		0	0	0	0	0	0	0	0	0	0	0	-	0	0	0	0	2:2	
	yd		0	0	0	0	0	0	0	0	0	0	0	-	0	0	0	0	0:4	
	ach		1	1	0	0	0	0	0	0	0	0	2	-	0	0	0	0	0:4	
	orter		0	0	0	0	0	0	0	0	0	0	0	4	0	0	0	0	DN	
	eller		0	0	0	0	0	0	0	0	0	0	0	4	0	0	0	0	DN	
Inc	cluded in Tota	ls)					1		2	5	7]		0				
			20	64	2	16	14	21	16	16	32	9	56		5	13	4	12	16	
Totals Total F 3Pt FG FT%:					27 (2	9.6%)	2nd h	alf 12 -		2.4%)	Game		54 (31.			%) Deadba	%) Deadball	%) Deadball	%) Deadball	

Technical Fouls: None	Score by Period	1st	2nd	3rd	4th	Final	Record	Overall	Conf
Attendance: N	Holmes Bulldogs	27	18	5	22	72	Bulldogs		
Officials: Ron Price, Mike Black, Alfred Smith	Lexington Catholic Knights	9	14	15	18	56	Knights		

]	Knights	Bulldogs	s F	Knights Bulldogs							
Points off Turnovers	24	12	Second Effort Points	15	6	Bench Points	17	16			
Points in the Paint	28	34	3 Point Points	6	24	Free Throw Points	14	6			
3pt Efficiency	-12.5	+16.5	Points/Shot	0.76	1.26	Defensive Stops	40	45			
Largest Lead	46	72	(26 pts) Lead Changes	1		Number of Ties	0				

Game comments: None